

**OFFICES & SHOWROOMS** 208 Main Road, Walmer, Port Elizabeth | +27 (0) 41 180 4000 | office@duoproducts.co.za

www.duoproducts.co.za



# LOCKSCREEN

Special side guide channels locks the fabric in place, to perform well in wind and eliminate any gap between fabric and guide where light and wind would otherwise enter. Suitable for external sun protection for windows and sliding doors or inward stacking doors as well as patio screens for protection from sun, wind and rain. Together with a block out fabric they are effective at providing darkness and complete privacy. Offered in manual or motorised solutions

# **LOCKSCREEN 105**

SPECIFICATIONS		PRODUCT SIZE LIMITATIONS	
Box size:	105mm	Width:	4000m (up to 3
Guide size:	45x34mm (Wide x Deep)	Height:	3500m
End bar:	55x28mm (High x Deep)	SQM:	(up to 3 12m <sup>2</sup>
Shaft:	78mm	5dm:	12111-

# **LOCKSCREEN 125**

SPECIFICATIONS		PRODUCT SIZE LIMITATIONS	
Box size:	125mm	Width:	5000m (up to 3
Guide size:	45x34mm (Wide x Deep)	Height:	5000m
End bar:	55x25mm (High x Deep)	SOM:	(up to 3 15m <sup>2</sup>
Shaft:	85mm	JUM:	1000

## **LOCKSCREEN 125XL**

SPECIFICATIONS		PRODUCT SIZE LIMITATION	
Box size:	125mm	Width:	6000m
Guide size:	45x34mm (Wide x Deep)	Height:	3000m
End bar:	55x25mm (High x Deep)	SQM:	18m²
Shaft:	100x78mm Aluminium		

# LOCKSCREEN 150XL\*\*

PLEASE NOTE this is a special import to achieve bigger sizes than is possible with standard models. Box size 150mm.



#### TIONS

4000mm (up to 3000mm high) 3500mm

(up to 3000mm wide)

#### ADDITIONAL **COMPONENTS**

#### SOMFY MOTORS

Refer to Pricelist

Bottom Bar Angle Side Angles Top Angle

#### **OPERATION OPTIONS: MANUAL OR MOTORISED**

Awning Gear:

6:1

### ATIONS

5000mm (up to 3000mm high) 5000mm (up to 3000mm wide)

#### ADDITIONAL **COMPONENTS**

#### SOMFY MOTORS

Refer to Pricelist

Bottom Bar Angle Side Angles Top Angle

#### **OPERATION OPTIONS: MOTORISED**

Awning Gear:

Not available

#### TIONS

6000mm	
3000mm	
18m <sup>2</sup>	

#### ADDITIONAL **COMPONENTS**

Bottom Bar Angle

Side Angles

Top Angle


#### **SOMFY MOTORS**

Refer to Pricelist

**OPERATION OPTIONS: MOTORISED** 

Awning Gear:

Not available



# **BRACKET SCREEN**



Our Roller Blinds are here for your outdoor needs too! We are able to provide you with bracket solution external roller blinds, with or without the cassette. The open brackets are for sheltered locations only. An optional pelmet can be added for moderate protection from weather and concealment from view, but for maximum protection a full Cassette Screen should be considered. Manual bungy cord tiedowns are included to prevent the fabric from swaying in mild wind. Optional side channel or cable guides provide additional protection from wind.

# **BRACKET SCREEN S**

### **SPECIFICATIONS**

Bracket size:	60x80x100mm Bracket
Guide (optional):	Standard Aluminium 30x30 (Wide x Deep) or 3mm Stainless Steel Cable
End bar:	40x20mm Aluminium
Shaft:	63mm Galvanised Steel

#### **BRACKET SCREEN S TECHNICAL DRAWING**

Heads of adjustable bolts stick past brackets 6mm each side. Suggested finish width as tight size less 15mm for reveal fix. Finished height from floor to top of brackets. Manual & Motorised options - refer to pricelist.

#### **PRODUCT SIZE LIMITATIONS**

Width:	4000m High)
Height:	4000m Wide)
SQM:	12m <sup>2</sup>

#### **SOMFY MOTORS**

Refer to Pricelist

### **BRACKET SCREEN L**

CD	ECI	С	C A1		NC
٥r	EUI		CAI	U	NЭ

Bracket size:	60x80x100 or 80x100x120 (Over 3400 High)
Guide (optional):	Standard Aluminium 30x30 (Wide x Deep) or 3mm Stainless Steel Cable
End bar:	40x20mm
Shaft:	85mm galvanised steel

#### **PRODUCT SIZE LIMITATIONS**

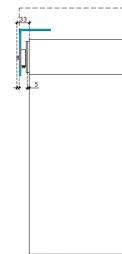
Width:	5350n
Height:	5000n
SQM:	18.75

#### **SOMFY MOTORS**

Refer to Pricelist

#### **BRACKET SCREEN L TECHNICAL DRAWING**

Heads of adjustable bolts stick past brackets 6mm each side. Suggested finish width as tight size less 15mm for reveal fix. Finished height from floor to top of brackets. Manual & Motorised options - refer to pricelist.



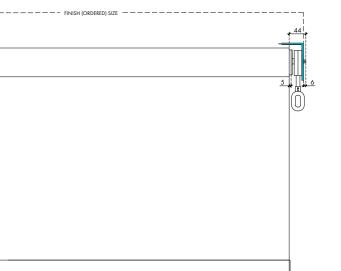
)0mm (Up to 3000mm )0mm (Up to 3000mm

#### **ADDITIONAL COMPONENTS**

Channel Guide: 30x30mm Aluminium Cable Guide Pelmet: 120x40x3mm Aluminium Angle 105mm Cassette 125mm Cassette

#### **OPERATION OPTIONS: MANUAL OR MOTORISED**

Awning Gear: 4:1



mm

mm

im<sup>2</sup>

#### **ADDITIONAL COMPONENTS**

Channel Guide: 30x30mm Aluminium Cable Guide Pelmet: 120x40x3mm Aluminium Angle 105mm Cassette 125mm Cassette

#### **OPERATION OPTIONS: MANUAL OR MOTORISED**

Awning Gear:

9:1

64







# **BRACKET SCREEN XL**

Shaft:


SPECIFICATIONS		PRODUCT SIZE	LIMITATION
Bracket size:	100mm bracket	Width:	6000n
Guide (optional):	Standard Aluminium 30x30 (Wide x Deep) or 3mm	Height:	7000n
duido (optional).	Stainless Steel Cable	SQM:	30m <sup>2</sup>
End bar:	40x20mm extruded aluminium		

#### BRACKET SCREEN XL TECHNICAL DRAWING

100x78mm extruded

aluminium

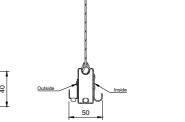
Heads of adjustable bolts stick past brackets 6mm each side. Suggested finish width as tight size less 15mm for reveal fix. Finished height from floor to top of brackets. Only motorised operation.



FACE-FIX

**TIE DOWN DETAIL** 





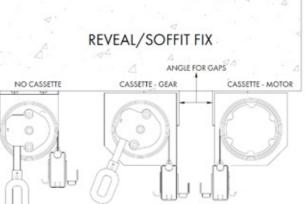
### NS

#### **OPERATION OPTIONS: MOTORISED**

)mm	Awning Gear:	Not available
)mm		
2	SOMFY MOTORS	
	Refer to Pricelist	

#### **REVEAL / SOFFIT FIX**

Angle for gaps needs to be specified on order (additional charges apply) Consult pricelist for recommended angle for screen model ordered



#### **REVEAL FIX DETAIL FOR GUIDES**


Angle for gaps needs to be specified on order (additional charges apply) Consult pricelist for recommended angle for guide type




# **COLOUR CHART**

# **EXTERNAL INSTALLATION ONLY**

#### **C-SCREEN 4005 COLOURS**




#### SOLTIS 86 COLOURS



Anthracite Beaten Metal Bronze

#### SOLTIS 92 COLOURS



#### **CANVAS COLOURS**



#### SUNWORKER COLOURS




# **COLOUR CHART**

### **INTERNAL INSTALLATION ONLY**

#### SOLTIS 99 COLOURS



#### SOLTIS B99 COLOURS



#### ALUMINIUM BRACKET STANDARD COLOURS



#### **DELIVERY LEAD TIMES:**

1 – Standard colours on shelf **8 WORKING DAYS** excluding transport to customer.

2 - Standard colours but not on shelf 15 WORKING DAYS, no surcharge excluding transport to customer.

3 – Non-standard colours, not on shelf: on request and at surcharge. Large Volume Contract Orders to be time determined based on contract and product requirement.

#### ADDITIONAL COMPONENT COLOURS

Items listed may have limited colours available. Please contact us should you have any queries.

# **QUALITY. INNOVATION. TRUST.**



**OFFICES & SHOWROOMS** 208 Main Road, Walmer, Port Elizabeth | +27 (0) 41 180 4000 | office@duoproducts.co.za

www.duoproducts.co.za

Duo Shutters are a preferred Taylor distributor in Port Elizabeth